Partners in a Student's Academic and







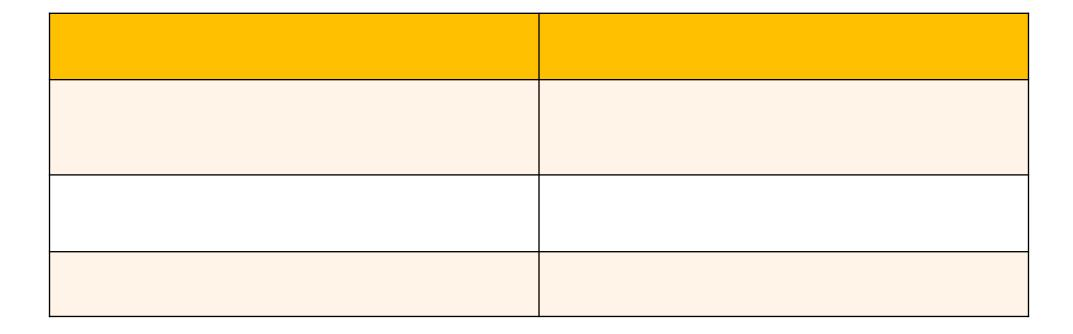


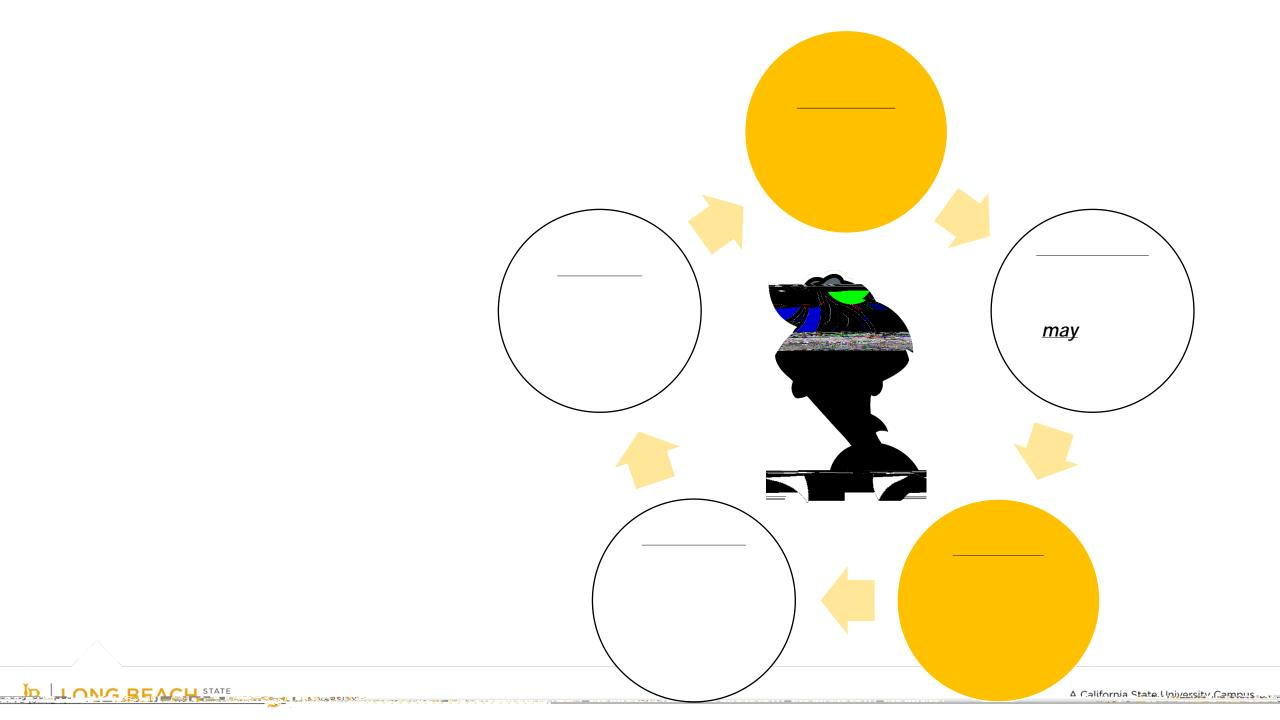




lacktriangle

• Non-Resident





lacksquare

•





https://www.csulb.edu/financial-aid-and-scholarships/scholarships

•

lacktriangle

| Example: Enrolled in Tuition: Campus fees: | \$3,042 <u>\$ 647</u> \$3,689 |
|--|---|
| State University Grant: Pell Grant (max. amount): | -\$3,042 <u>-\$3,698</u> -\$6,740 |
| Balance | -\$3,051 |

| Example: Enrolled in | | | | | |
|----------------------------|-----------------|--|--|--|--|
| Tuition: | \$3,042 | | | | |
| Campus fees: | <u>\$ 647</u> | | | | |
| | \$3,689 | | | | |
| State University Grant: | -\$3,042 | | | | |
| Pell Grant (max. amount):: | <u>-\$3,698</u> | | | | |
| | -\$6,740 | | | | |
| Balance | ¢2.051 | | | | |
| Daiance | -\$3,051 | | | | |

lacktriangle

•

| Fall | 12 | 12 | 12 | 12 | 0 |
|-------------|----|----|----|----|-------|
| Spring | 12 | 12 | 12 | 12 | / 120 |
| Total Units | 24 | 24 | 24 | 24 | 0 |

| Fall | 15 | 16 | 16 | 15 | 0 |
|-------------|----|----|----|----|-----------|
| Spring | 15 | 12 | 16 | 15 | 120 / 120 |
| Total Units | 30 | 28 | 32 | 30 | 0 |

Example: Enrolled in
Tuition: \$3,042
Campus fees: \$\frac{\$47}{\$3,689}

State University Grant: -\\$3,042
Pell Grant (max. amount): -\\$3,698
-\\$6,740

Balance -\\$3,051

Example: Enrolled in
Tuition: \$3,042
Campus fees: \$\frac{\$47}{\$3,689}

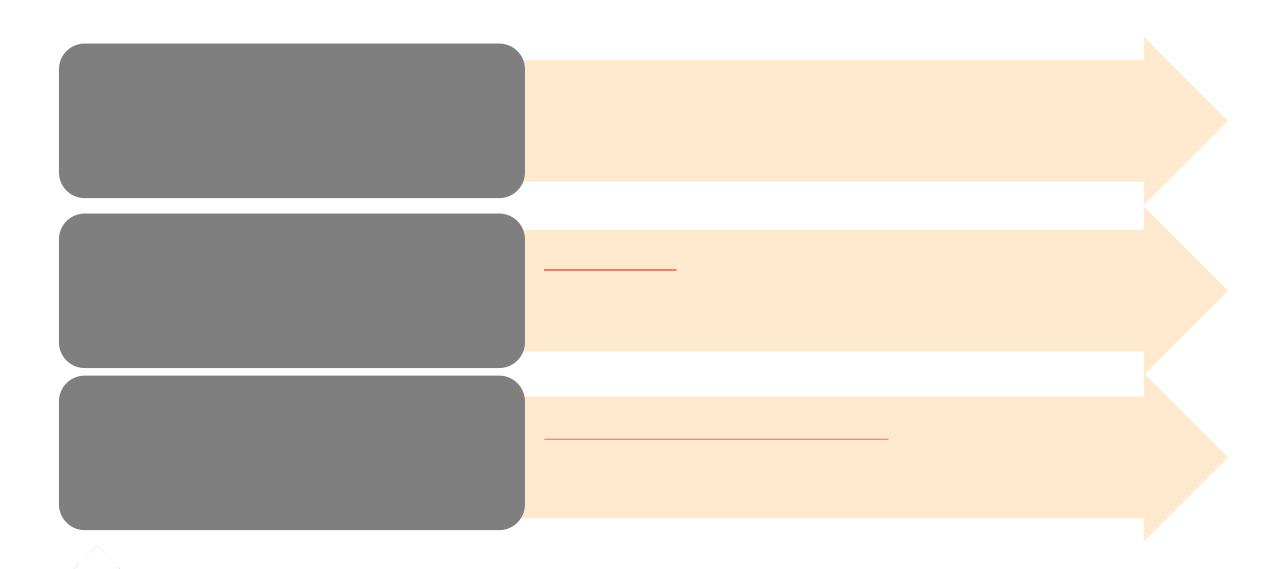
State University Grant: -\\$3,042
Pell Grant (max. amount): -\\$2,145
-\\$5,187


Balance -\\$1,498


Example: Enrolled in
Tuition: \$1,764
Campus fees: \$ 647
\$2,411


State University Grant: \$0
Pell Grant (max. amount): -\$1,849
-\$1,849

Balance \$562











•

•

•

